MORNSUN®

5W, AC/DC converter



FEATURES

- Ultra-wide 85 305VAC and 70 430VDC input voltage range
- ullet Operating ambient temperature range: -40 $^\circ$ C to +85 $^\circ$ C
- Compact size, open frame
- Up to 77% efficiency
- Green power
- Industrial-grade design
- Flexible selection of EMC additional circuits, simplify customer PCB layout
- Output short circuit, over-current protection
- Designed to meet EN62368 standards (Approval pending)

LS05-K3BxxSS series is one of Mornsun's highly efficient green power AC-DC Converter series. It features wide input voltage range, accepting both DC and AC input voltage, high reliability and low power consumption. All models are widely used in industrial control instrumentation, electric power applications and smart home applications which have high requirement for dimension, the need to meet CE safety certifications and lower demand for EMC compliance levels. For extremely harsh EMC environment, we recommend using the application circuit show in Design Reference of this datasheet.

Selection	Guide				
Certification	Part No.	Output Power	Nominal Output Voltage and Current(Vo/Io)	Efficiency at 230VAC (%) Typ.	Capacitive Load (µF) Max.
	LS05-K3B12SS	4W	12V/330mA	75	
CE (Pending)	LS05-K3B15SS	5W	15V/330mA	76	160
(i ciraling)	LS05-K3B18SS	5W	18V/280mA	77	

Warning: Non-isolated power supply, there is no insulation protection between output and input dangerous voltage, beware of electric shock!

Input Specifications					
Item	Operating Conditions	Min.	Тур.	Max.	Unit
Input Voltago Pango	AC input	85		305	VAC
Input Voltage Range	DC input	70		430	VDC
Input Frequency		47		63	Hz
la mark Oramont	115VAC	-		0.2	
Input Current	230VAC	_		0.14	
lawah Owasat	115VAC	-	25		A
Inrush Current	230VAC	_	40		
Recommended External Input Fuse		1,	A/300V, slow-	-blow, require	∍d
Hot Plug			Unavo	ailable	

Output Specifications						
Item	Operating Conditio	ns	Min.	Тур.	Max.	Unit
Output Voltage Accuracy	10% - 100% load		-	±5		
Line Regulation	Rated load			±1.5		%
Load Regulation			-	±3		
Ripple & Noise*	20MHz bandwidth (peak-to-peak value)	-	50	100	mV
Temperature Coefficient			-	±0.1		%/°C
		12V	_	0.07	0.1	
Stand-by Power Consumption	230VAC input	15V	_	0.12	0.16	W
		18V	_	0.16	0.2	
Short Circuit Protection			Hico	cup, continu	ous, self-reco	very
Over-current Protection				≥110%lo, self-recovery		
Min. Load			10			%
Note: * The "parallel cable" method is u	used for ripple and noise test,	ripple and noise test, please refer to AC-DC Converter Application Notes for specific information.				

MORNSUN®

MORNSUN Guangzhou Science & Technology Co., Ltd.

AC/DC Converter

LS05-K3BxxSS Series

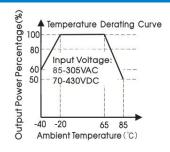


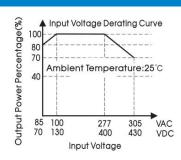
General Specification	ns					
Item	Operating Conditions	Min.	Тур.	Max.	Unit	
Operating Temperature		-40	-	+85	°C	
Storage Temperature		-40		+105		
Storage Humidity		-		95	%RH	
	-40°C to -20°C	2		-	9/ /°C	
B B !!	+65°C to +85°C	2.5		-	%/ °C	
Power Derating	85VAC - 100VAC	1.33			0/ /\ /\ C	
	277VAC - 305VAC	1.1		-	%/VAC	
Safety Standard		EN62368				
Safety Certification		EN62368 (Pe	ending)			
MTBF		MIL-HDBK-2	17F@25°C>1	000,000 h		

Mechanical Specifications			
Dimension	16.13 x 15.10 x 9.50 mm		
Weight	4.5g (Typ.)		
Cooling method	Free air convection		

Electro	magnetic Compatibili	ty (EMC)		
	CE	CISPR32/EN55032	CLASS A (See Fig. 1 for recommended circuit)	
Emissions		CISPR32/EN55032	CLASS B (See Fig. 2 for recommended circuit)	
ETHISSIONS	DE	CISPR32/EN55032	CLASS A (See Fig. 1 for recommended circuit)	
	RE	CISPR32/EN55032	CLASS B (See Fig. 1 or Fig. 2 for recommended circuit)	
	ESD	IEC/EN61000-4-2	Contact ± 6KV (See Fig. 1 or Fig. 2for recommended circuit)	perf. Criteria B
	RS	IEC/EN61000-4-3	10V/m (See Fig. 2 for recommended circuit)	perf. Criteria A
	FFT	IEC/EN61000-4-4	±2KV (See Fig. 1 for recommended circuit)	perf. Criteria B
Inonou un its d	EFT	IEC/EN61000-4-4	±4KV (See Fig. 2 for recommended circuit)	perf. Criteria B
Immunity	Surge	IEC/EN61000-4-5	line to line ±1KV (See Fig. 1 or Fig. 2 for recommended circuit)	perf. Criteria B
	CS	IEC/EN61000-4-6	10Vr.m.s (See Fig. 2 for recommended circuit)	perf. Criteria A
	Voltage dip, short interruption and voltage variation	IEC/EN61000-4-11	0%, 70% (See Fig. 2 for recommended circuit)	perf. Criteria B

Product Characteristic Curve



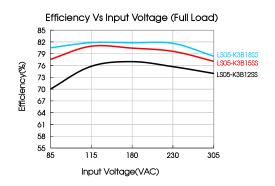


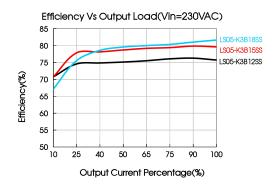
Note:

① With an AC input between 85 - 100VAC/277- 305VAC and a DC input between 70 - 130VDC/400 - 430VDC, the output power must be derated as per temperature derating curves;

² This product is suitable for applications using natural air cooling; for applications in closed environment please consult factory or one of our FAE.

MORNSUN®





Design Reference

1. Recommended circuit 1

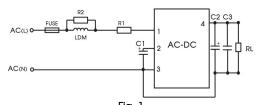
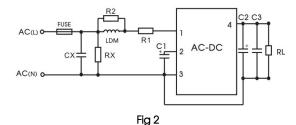


Fig. 1 LDM R1 (wire-wound **FUSE** C1 C2 Part No. С3 R2 (required) (required) (required) (required)) resistor, required) 470µF/16V LS05-K3B12SS (solid-state 10uF/400V (165-264VAC) 4.7mH/0.2A 12Ω/3W capacitor) 1A/300V 10uF/450V (165-305VAC) (C1=10uF) (C1=10uF) 0.1uF/50V 8.2kΩ/0.25W LS05-K3B15SS (slow-blow) 22uF/400V (85-264VAC) 2.2mH/0.24A 2Ω/2W 22uF/450V (85-305VAC) (C1=22uF) (C1=22uF) 470µF/35V LS05-K3B18SS

Note:

- 1. C1 is used as input filter capacitor (required);
- 2. Output filter: We recommend using an electrolytic capacitor with high frequency, high ripple current and low ESR rating for C2 refer to manufacture's datasheet). Combined with LDM, they form a pi-type filter circuit. Choose a Capacitor voltage rating with at least 20% margin, in other words not exceeding 80%:
- 3. Recommed R2 to use 1206 package chip resistor.

2. Recommended circuit 2



Part No.	FUSE (required)	C1 (required)	C2 (required)	LDM (required)	R1 (wire-wound resistor, required)	СХ	RX*	С3	R2
LS05-K3B12SS		10uF/400V (165-264VAC) 10uF/450V	470µF/16V (solid-state capacitor)	4.7mH/0.2A	12Ω/3W				
LS05-K3B15SS	1A/300V	(165-305VAC)	•	(C1=10uF)	(C1=10uF)	104K/	5Μ Ω~ 8Μ Ω	0.1uF/	8.2kΩ
LS05-K3B18SS	(slow-blow)	22uF/400V (85-264VAC) 22uF/450V (85-305VAC)	470µF/35V	2.2mH/0.24A (C1=22uF)	2Ω/2W (C1=22uF)	310VAC		50V	/0.25W

^{*}Note: The X capacitor needs to be connected in parallel with the bleeder resistance (RX), the recommended resistance value is between 5M Ω ~8M Ω , and the actual need to be selected as series-parallel connection according to the certification standard.

3. For additional information please refer to application notes on www.mornsun-power.com.

MORNSUN®

MORNSUN Guangzhou Science & Technology Co., Ltd.

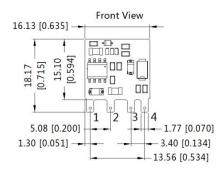


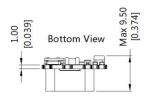
LS05-K3BxxSS Dimensions and Recommended Layout

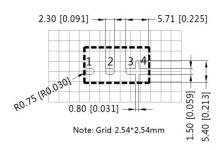












Pin-Out			
Pin	Mark		
1	AC(L)		
2	+V(CAP)		
3	-Vo		
4	+Vo		

Unit: mm[inch] General tolerances: ±0.50[±0.020] The layout of the device is for reference only, please refer to the actual product

Note:

- For additional information on Product Packaging please refer to www.mornsun-power.com. Packaging bag number: 58220098; 1.
- External electrolytic capacitors are required to modules, more details refer to typical applications;
- Unless otherwise specified, parameters in this datasheet were measured under the conditions of Ta=25°C, humidity<75%, nominal input voltage (115Vac and 230Vac) and rated output load;
- In order to improve the efficiency at light load, there will be audible noise generated, but it does not affect product performance and
- The module needs to be glued and fixed after assembly. 5.
- 6. All index testing methods in this datasheet are based on our company corporate standards;
- We can provide product customization service, please contact our technicians directly for specific information;
- Products are related to laws and regulations: see "Features" and "EMC";
- Our products shall be classified according to ISO14001 and related environmental laws and regulations, and shall be handled by qualified units.

MORNSUN Guangzhou Science & Technology Co., Ltd.

Address: No. 5, Kehui St. 1, Kehui Development Center, Science Ave., Guangzhou Science City, Huangpu District, Guangzhou, P. R. China Tel: 86-20-38601850 E-mail: info@mornsun.cn Fax: 86-20-38601272 www.mornsun-power.com