# MORNSUN®

#### 5W, DIY AC/DC converter



### **FEATURES**

- Ultra-wide 85 305VAC and 70 430VDC input voltage range
- Accepts AC or DC input (dual-use of same terminal)
- Operating ambient temperature range -40°C to +85°C
- Multi application, flexible layout
- Compact size, high power density, green power
- Controllable life and adjustable cost
- No-load power consumption 0.1W
- Output short circuit, over-current protection
- Designed to meet IEC/EN61558, IEC/EN60335 standards
- IEC/EN/UL62368 safety approval

LS05-13BxxR3 series is one of Mornsun's highly efficient green power AC-DC Converter series. They feature wide input range accepting either AC or DC voltage, high reliability, low power consumption and reinforced isolation. All models are particularly suitable for industrial control, electric power, instrumentation and smart home applications which have high requirement for dimension and don't have high requirement on EMC. For extremely harsh EMC environment, we recommend using the application circuit show in Design Reference of this datasheet.

Selection (	Guide				
Certification	Part No.	Output Power	Nominal Output Voltage and Current (Vo/Io)	Efficiency at 230VAC (%) Typ.	Capacitive Load (µF) Max.
	LS05-13B03R3	3.3W	3.3V/1000mA	69	2200
	LS05-13B05R3		5V/1000mA	76	1500
	LS05-13B09R3		9V/560mA	77	680
CE/UL/CB	LS05-13B12R3	5W	12V/420mA	79	470
	LS05-13B15R3		15V/340mA	79	330
	LS05-13B24R3		24V/210mA	81	100

Note: 1. The nominal output voltage refers to the voltage applied to the load terminal after adding external circuits.

2. If the product is used in a severe vibration application, it needs to be glued and fixed.

Input Specifications					
Item	Operating Conditions	Min.	Тур.	Max.	Unit
	AC input	85		305	VAC
Input Voltage Range	DC input	70		430	VDC
Input Frequency		47		63	Hz
	115VAC			0.2	
Input Current	230VAC			0.1	
	115VAC		20		A
Inrush Current	230VAC		40		
Recommended External Input Fuse		1A, slow-blow, required (The actual use needs to be selected according to the application enviroment)			
Hot Plug			Unavo	ailable	

Output Specifications					
Item	Operating Conditions	Min.	Тур.	Max.	Unit
Output Voltage Accuracy	10% - 100% load		±5		
Line Regulation	Rated load		±1.5		%
Load Regulation	10% - 100% load		±3		
Ripple & Noise*	20MHz bandwidth (peak-to-peak value), 10% - 100% load		80	150	mV
Temperature Coefficient			±0.15		%/°C
Stand-by Power Consumption	230VAC		0.10	0.15	W
Short Circuit Protection		Hiccup, continuous, self-recovery			

**MORNSUN®** 

一州金升田科技有限公司

## AC/DC Converter

### LSO5-13BxxR3 Series

# MORNSUN®

≥110%lo, self-recovery

%

10

<b>Over-current Protection</b>	n
--------------------------------	---

Minimum Load

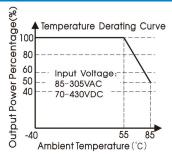
Note: 1. \* The "parallel cable" method is used for ripple and noise test, please refer to AC-DC Converter Application Notes for specific information; 2. The product is able to work with 0%-10% load and with stable output.

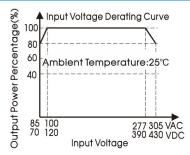
General Sp	ecifications					
Item		Operating Conditions	Min.	Тур.	Max.	Unit
Isolation Input-output		Electric Strength Test for 1min., leakage current<5mA	3000			VAC
Operating Tempe	ərature		-40		+85	°C
Storage Temperature			-40		+105	C
Storage Humidity					95	%RH
		+55°C to +85°C	1.67			<b>%/</b> °C
Power Derating		85VAC - 100VAC	1.33			%/VAC
		277VAC - 305VAC	0.72			
Safety Standard			IEC/EN/UL62368, IEC/EN60335, IEC/EN61558			
Safety Certification			IEC/EN/UL62368			
Safety Class			CLASS II	CLASS II		
MTBF			MIL-HDBK-217F@25°C>1000,000 h			

Mechanical Specifications			
Dimension	26.40 x 14.73 x 11.00 mm		
Weight	5.2g (Typ.)		
Cooling method	Free air convection		

Electror	nagnetic Compatibil	ity (EMC)		
	CE	CISPR32/EN55032	CLASS A (Application circuit 1, 4)	
Emissions		CISPR32/EN55032	CLASS B (Application circuit 2, 3)	
ETTISSIOTIS	RE	CISPR32/EN55032	CLASS A (Application circuit 1, 4)	
		CISPR32/EN55032	CLASS B (Application circuit 2, 3)	
	ESD	IEC/EN61000-4-2	Contact ±6KV	Perf. Criteria B
	RS	IEC/EN61000-4-3	10V/m	perf. Criteria A
	<b>-</b>	IEC/EN61000-4-4	±2KV (Application circuit 1, 2)	perf. Criteria B
	EFT	IEC/EN61000-4-4	±4KV (Application circuit 3, 4)	perf. Criteria B
Immunity	0	IEC/EN61000-4-5	line to line $\pm$ 1KV (Application circuit 1, 2)	perf. Criteria B
·····,	Surge	IEC/EN61000-4-5	line to line $\pm 2$ KV (Application circuit 3, 4)	perf. Criteria B
	CS	IEC/EN61000-4-6	10Vr.m.s	perf. Criteria A
	Voltage dip, short interruption and voltage variation	IEC/EN61000-4-11	0%, 70%	perf. Criteria B

#### Product Characteristic Curve





Note:

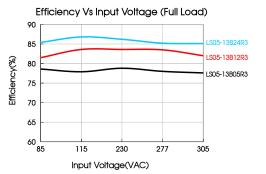
With an AC input between 85 -100VAC/277- 305VAC and a DC input between 70 - 120VDC/390 - 430VDC, the output power must be derated as per temperature derating curves;

(2) This product is suitable for applications using natural air cooling; for applications in closed environment please consult factory or one of our FAE.

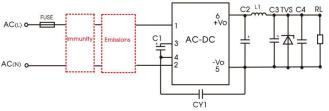


#### <sup>一</sup>州金升阳科技有限公司 MORNSUN Guangzhou Science & Technology Co., Ltd.

2020.09.09-A/4 Page 2 of 6



## Additional Circuits Design Reference



LS series additional circuits design reference

	LSO5 serie	s additional components s	election guide	(No EMC dev	/ices)		
Part No.	C1(required)	C2 (required)	L1 (required)	C3 (required)	C4	CY1 (required)	TVS
LS05-13B03R3	10µF/450V	820µF/6.3V (solid-state capacitor)		100µF/35∨ 47µF/35∨		1.0nF/ 400VAC	SMBJ7.0A
LSO5-13B05R3	-40°C to +85°C, 165-305VAC input) 22µF/450V (-40°C to +85°C,	470µF/16V (solid-state capacitor)	2.2A 4.70H/00mΩ		- 0.1µF/ 50V		SIVIDJ7.UA
LS05-13B09R3		270µF/16V					SMBJ12A
LSO5-13B12R3		(solid-state capacitor)					01 4D 100 4
LS05-13B15R3		000.5 (05) (					SMBJ20A
LS05-13B24R3	85-305VAC input)	220uF/35V					SMBJ30A

Note:

1. C1 is used as filter capacitor with AC input (must be connected externally) and as EMC filter capacitor with DC input (must be connected), and it is recommended to use the capacitor with ripple current >200mA@100KHz.

2. We recommend using an electrolytic capacitor with high frequency and low ESR (ESR of C3 at low temperature of -40°C <1.1 Ω) rating for C3 (refer to

manufacture's datasheet), electrolytic capacitor can be used for C2 when applied in normal and high temperature environments. Combined with C2, L1, they form a pi-type filter circuit. Choose a capacitor voltage rating with at least 20% margin, in other words not exceeding 80%. C4 is a ceramic capacitor, used for filtering high frequency noise.

A suppressor diode (TVS) is recommended to protect the application in case of converter failure and specification should be 1.2 times of the output voltage.
LDM (1.2mH, P/N: 12050373; 4.7mH, P/N: 12050305), L1 (4.7uH, P/N: 12050181) Mornsun quotation is available.

### **Environmental Application EMC Solution**

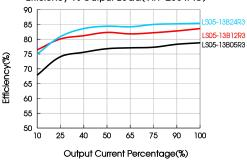
LS series environmental application EMC solution selection table						
Recommended circuit	Application environmental	Typical industry	Input voltage range	Environment temperature	Emissions	Immunity
1	Basic application	None	85~305VAC -	<b>-40</b> ℃ to +85℃	CLASS A	CLASS III
0	Indoor civil environment	Smart home/Home appliances (2Y)			CLASS B	
2	Indoor general environment	Intelligent building/Intelligent agriculture		<b>-25℃ to +55℃</b>		CLASS III
3	Indoor industrial environment	Manufacturing workshop		<b>-25</b> ℃ to +55℃	CLASS B	CLASS IV
4	Outdoor general environment	ITS/Video monitoring/Charging point/Communication/Security and protection		<b>-40°</b> ℃ to +85°℃	CLASS A	CLASS IV



一州金升阳科技有限公司

# **MORNSUN**<sup>®</sup>

Efficiency Vs Output Load(Vin=230VAC)

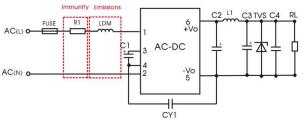




Immunity design a	circuits for reference	Emissions design circuits for reference		
CLASS III	CLASS IV	CLASS A	CLASS B	
	Бмоч		Tcx	

#### Electromagnetic Compatibility Solution--Recommended Circuit

#### 1. Application circuit 1—Basic application



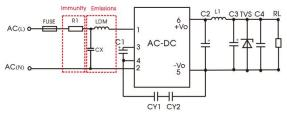
#### recommended circuit 1

Application environmental	Ambient temperature range		Immunity CLASS	Emissions CLASS
Basic application	<b>-40</b> ℃ to +85℃		CLASS III	CLASS A
		1 A /200\ / alou / h		
FUSE (required)		1A/300V, slow-blow		
R1 (wire-wound resistor, required)		12 Ω /3W		
LDM		4.7mH/Max: 15 Ω /Min: 0.2A		

Note: R1 is the input plug-in resistor, this resistor needs to be a wire-wound resistor (required), please do not select chip resistor or carbon film resistor.

2. Application circuit 2—Indoor civil /Universal system recommended circuits for general

### environment



#### Recommended circuit 2

Application environmental Ambient temperature range		Immunity CLASS	Emissions CLASS
Indoor civil /general	<b>-25</b> ℃ <b>to +55</b> ℃	CLASS III	CLASS B

Component	Recommended value
R1 (wire-wound resistor, required)	12 º /3W
LDM	1.2mH/Max: 4.0 <sup>Ω</sup> /Min: 0.2A
СХ	0.1µF/310VAC
FUSE (required)	1A/300V, slow-blow

Note 1: In the home application environment, the two Y capacitors of the primary and secondary need to be externally connected (CY1/CY2, value at 2.2nF/250VAC), which can meet the EN60335 certification.

Note 2: According to the certification requirements, the X capacitor needs to be connected in parallel with the bleeder resistance, the recommended resistance value is less than 3.8M $\Omega$ , and the actual need to be selected according to the certification standard. Note 3: R1 is the input plug-in resistor, this resistor needs to be a wire-wound resistor (required), please do not select chip resistor or carbon film resistor.

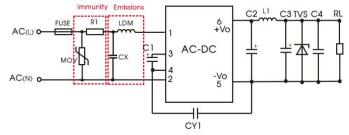


#### 广州金升阳科技有限公司

2020.09.09-A/4 Page 4 of 6



3. Application circuit 3—Universal system recommended circuits for indoor industrial environment



#### Recommended circuit 3

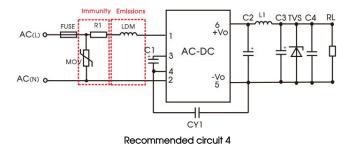
Application environmental	Ambient temperature range	Immunity CLASS	Emissions CLASS
Indoor industrial	<b>-25</b> ℃ to +55℃	CLASS IV	CLASS B

	Component	Recommended value
	MOV	S14K350
	CX	0.1µF/310VAC
	LDM	1.2mH/Max: 4.0 <sup>Ω</sup> /Min: 0.2A
R1 (wire-wound resistor, required) 12 \alpha /3W		12 Ω /3W
	FUSE (required)	2A/300V, slow-blow
	Note 1: According to the certification requirements, the X capacitor needs to be connected in parallel with the bleeder resistance, the recommend	

Note 1: According to the certification requirements, the X capacitor needs to be connected in parallel with the bleeder resistance, the recommended resistance value is less than 3.8MΩ, and the actual need to be selected according to the certification standard. Note 2: R1 is the input plug-in resistor, this resistor needs to be a wire-wound resistor (required), please do not select chip resistor or carbon film resistor.

4. Application circuit 4——Universal system recommended circuits for outdoor general

#### environment



Application environmental	Ambient temperature range	Immunity CLASS	Emissions CLASS
Outdoor general environment	<b>-40</b> ℃ to +85℃	CLASS IV	CLASS A

Component	Recommended value
MOV	S14K350
LDM	4.7mH/Max: 15 Ω /Min: 0.2A
R1 (wire-wound resistor, required)	12 Ω /2W
FUSE (required)	2A/300V, slow-blow

Note: R1 is the input plug-in resistor, this resistor needs to be a wire-wound resistor (required), please do not select chip resistor or carbon film resistor.

5. For additional information please refer to LS-R3 DIY AC-DC Converter Application Guide And Design Reference.



广州金升阳科技有限公司


# **MORNSUN**<sup>®</sup>

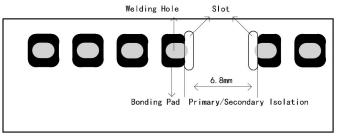
# AC/DC Converter

## LSO5-13BxxR3 Series

#### LS05-13BxxR3 Dimensions and Recommended Layout

### LS05-13BxxR3 series dimensions





Note: There is a slot(non-metallic hole) between pin 4/5, which the side pad were being cut off. For details, please refer to the recommended dimensions or pad.

#### Note:

- 1. For additional information on Product Packaging please refer to www.mornsun-power.com. Packaging bag number: 58220084;
- 2. External electrolytic capacitors are required to modules, more details refer to typical applications;
- 3. This part is open frame, at least 6.4mm creepage distance between the primary and secondary external components of the module is needed to meet the safety requirement, refer to the recommended welding hole design in the external dimension drawing;
- 4. Unless otherwise specified, parameters in this datasheet were measured under the conditions of Ta=25°C, humidity<75%, nominal input voltage (115V and 230V) and rated output load;
- 5. All index testing methods in this datasheet are based on our company corporate standards;
- 6. We can provide product customization service, please contact our technicians directly for specific information;
- 7. Products are related to laws and regulations: see "Features" and "EMC";
- 8. Our products shall be classified according to ISO14001 and related environmental laws and regulations, and shall be handled by qualified units.

## Mornsun Guangzhou Science & Technology Co., Ltd.

Address: No. 5, Kehui St. 1, Kehui Development Center, Science Ave., Guangzhou Science City, Huangpu District, Guangzhou, P. R. ChinaTel: 86-20-38601850Fax: 86-20-38601272E-mail: info@mornsun.cnwww.mornsun-power.com



广州金升昍科技有限公司