15W, AC-DC converter



FEATURES

Ultra-wide 85 - 305VAC and 100 - 430VDC input voltage range

MORNSUN®

- Operating ambient temperature range: -40°C to +85°C
- Up to 86% efficiency
- No-load power consumption < 0.1W
- 5000m altitude application
- EMI performance meets CISPR32/EN55032 CLASS B, EN55014
- IEC/EN/UL62368/EN60335/EN61558 safety approval
- Design to meet IEC/EN60601-1/ANSI/AAMI ES60601-1 standards (2xMOPP)

LD 15-23BxxR2 series AC-DC converters is one of Mornsun's new generation compact size power converter. It features ultra-wide AC input and at the same time accepts DC input voltage, low power consumption, low ripple & noise, high efficiency, high reliability, reinforced isolation. It offers good EMC performance compliant to IEC/EN61000-4 and CISPR32/EN55032 and meets IEC/EN/UL62368/EN60335/ EN61558/IEC/EN60601-1/ANSI/AAMI ES60601-1 standards. The converters are widely used in industrial, power, medical treatment, home appliances, instrumentation, communication and civil applications. For extremely harsh EMC environment, we recommend using the application circuit show in Design Reference of this datasheet.

Selection Guide

Certification	Part No.*	Output Power	Nominal Output Voltage and Current	Efficiency at 230VAC (%) Typ.	Capacitive Load (µF) Max.
LD1 UL/CE/CB	LD15-23B03R2	13.2W	3.3V/4000mA	82	6600
	LD15-23B05R2	2R2 15W	5V/3000mA	85	5000
	LD15-23B09R2		9V/1670mA	84	3000
	LD15-23B12R2		12V/1250mA	85	2000
	LD15-23B15R2		15V/1000mA	85	1500
-	LD15-23B24R2		24V/625mA	86	680

Note: * Use suffix "A2S" for chassis and suffix "A4S" for DIN-Rail mounting.

Input Specification	S					
Item	Operating Conditions	Min.	Typ.	Max.	Unit	
	AC input	85		305	VAC	
Input Voltage Range	DC input	100		430	VDC	
Input Frequency		47		63	Hz	
Input Current	115VAC			0.45		
	230VAC			0.30	A	
Inrush Current	230VAC		60		-	
Leakage Current	277VAC/50Hz		0.1mA RMS Max.			
Built In Fuse			2A/300V, slow-blow			
Hot Plug			Unavailable			

Output Specifications						
Item	Operating Condition	Operating Conditions			Max.	Unit
Output Voltage Accuracy						
Line Regulation	Full load		±0.5		%	
Load Regulation	0%-100% load		±l			
Ripple & Noise*	20MHz bandwidth (peak-to-peak value)			70	120	mV
Stand-by Power Consumption	020) // C	3.3/5/9/12/15V			0.10	14/
	230VAC	24V			0.12	W

MORNSUN®

MORNSUN Guangzhou Science & Technology Co., Ltd.

2020.06.29-A/1 Page 1 of 5

MORNSUN Guangzhou Science & Technology Co., Ltd. reserves the copyright and right of final interpretation

AC/DC Converter LD15-23BxxR2 Series

MORNSUN®

Temperature Coefficient			±0.02		%/°C		
Short Circuit Protection		Hice	Hiccup, continuous, self-recovery				
Over-current Protection			≥110%lo, self-recovery				
	3.3/5V	<7.5VDC	≤7.5VDC (Output voltage clamp or hiccup)				
	9 V	≤15VDC (\leq 15VDC (Output voltage clamp or hiccup)				
Over-voltage Protection	12/15V	≤20VDC (\leq 20VDC (Output voltage clamp or hiccup)				
	24V	≤30VDC (\leq 30VDC (Output voltage clamp or hiccup)				
Minimum Load		0			%		
Hold-up Time	115VAC		10				
	230VAC		55		ms		

Note: *The "Tip and barrel method" is used for ripple and noise test, output parallel 10uF electrolytic capacitor and 1uF ceramic capacitor, please refer to AC-DC Converter Application Notes for specific information.

General Sp	ecifications						
ltem		Operating Conditions		Min.	Тур.	Max.	Unit
Isolation	Input-Output	Electric Strength Test fo	or 1min., leakage current <5mA	4000			VAC
Insulation Resistance	Input - output	At 500VDC		100			MΩ
Operating Temp	erature			-40		+85	°C
Storage Tempero	ature			-40		+85	
Storage Humidity	/					95	%RH
O a lata da ar Tanan a		Wave-soldering		260 ± 5℃; time: 5 - 10s			
Soldering Tempe	rature	Manual-welding		360 ± 10°C; time: 3 - 5s			
Switching Frequency					65		kHz
		+50 ℃ to +70 ℃	3.3/5V	3.00			%/°C
		+55℃ to +70℃	9/12/15/24V	2.67			
		+70℃ to +85℃		0.66			
Power Derating		85VAC - 100VAC		1.33			%/VAC
		277VAC - 305VAC		0.71			
		2000 - 5000m		0.67			%/Km
Safety Standard				IEC/EN/UL62368/EN60335/EN61558/ IEC/EN60601-1/ANSI/AAMI ES60601-1			
Safety Certification				IEC/EN/UL62368/EN60335/EN61558			
Safety Class				CLASSII			
MTBF				MIL-HDBK-2	217F@25°C >	3200,000 h	
Design a dillif		0201/4.0	Ta: 25°C 100% load	>130x10 ³ ł	۱		
Designed Life		ZJUVAC	230VAC Ta: 55°C 100% load		>27x10 ³ h		

Mechanical Specifications				
Case Materia	l	Black plastic, flame-retardant and heat-resistant (UL94V-0)		
	DIP package	47.60 x 26.80 x 23.50 mm		
Dimension	A2S chassis mounting	76.00 x 31.50 x 32.30 mm		
	A4S Din-Rail mounting	76.00 x 31.50 x 36.90 mm		
	DIP	48g (Typ.)		
Weight	A2S chassis mounting	68g (Тур.)		
	A4S Din-Rail mounting	88g (Тур.)		
Cooling met	nod	Free air convection		



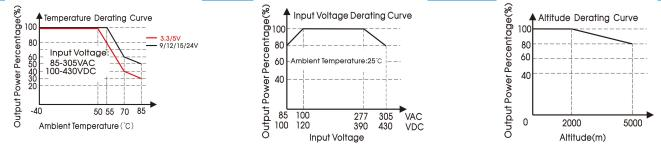
MORNSUN Guangzhou Science & Technology Co., Ltd.

LD15-23BxxR2 Series



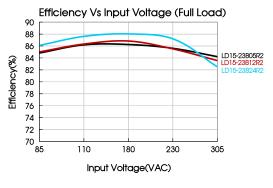
Electrom	nagnetic Compatibility	(EMC)		
		CISPR32/EN55032	CLASS B	
	CE	CISPR11/EN55011	CLASS B	
Freissiene		EN55014-1		
Emissions		CISPR32/EN55032	CLASS B	
	RE	CISPR11/EN55011	CLASS B	
		EN55014-1		
	590	IEC/EN 61000-4-2	Contact ±8KV	Perf. Criteria B
	ESD	IEC/EN55014-2		Perf. Criteria B
	50	IEC/EN61000-4-3	10V/m	perf. Criteria A
	RS	IEC/EN55014-2		perf. Criteria A
		IEC/EN61000-4-4	±2KV	perf. Criteria B
	EFT	IEC/EN61000-4-4	±4KV (See Fig.2 for recommended circuit)	perf. Criteria B
Immunity		IEC/EN55014-2		perf. Criteria B
intintiality		IEC/EN61000-4-5	line to line ±1KV	perf. Criteria B
	Surge	IEC/EN61000-4-5	line to line ± 2 KV (See Fig.2 for recommended circuit)	perf. Criteria B
		IEC/EN55014-2		perf. Criteria B
		IEC/EN61000-4-6	10Vr.m.s	perf. Criteria A
	CS	IEC/EN55014-2		perf. Criteria A
	Voltage dip, short interruption	IEC/EN61000-4-11	0%, 70%	perf. Criteria B
	and voltage variation	IEC/EN55014-2		perf. Criteria B

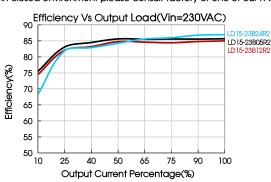
Product Characteristic Curve



Note: ① With an AC input between 85-100V/277-305VAC and a DC input between 100-120V/390-430VDC, the output power must be derated as per temperature derating curves;

2 This product is suitable for applications using natural air cooling; for applications in closed environment please consult factory or one of our FAE.





MORNSUN[®]

MORNSUN Guangzhou Science & Technology Co., Ltd.

Design Reference

1. Typical application

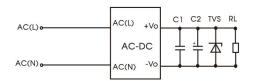


Fig. 1: Typical circuit diagram

Part No.	C1(µF)	C2(µF)	TVS
LD15-23B03R2		220µF/16V	SMBJ7.0A
LD15-23B05R2	1µF/50V	220µF/16V	SMBJ7.0A
LD15-23B09R2		100µF/25V	SMBJ12A
LD15-23B12R2		100µF/25V	SMBJ20A
LD15-23B15R2		100µF/25V	SMBJ20A
LD15-23B24R2		100µF/35V	SMBJ30A

Output Filter Components:

We recommend using an electrolytic capacitor with high frequency, and low ESR rating for C2 (refer to manufacture's datasheet). Choose a Capacitor voltage rating with at least 20% margin, in other words not exceeding 80%. C1 is a ceramic capacitor used for filtering high-frequency noise and TVS is a recommended suppressor diode to protect the application in case of a converter failure.

2. EMC compliance recommended circuit

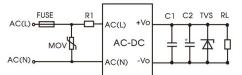


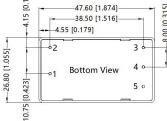
Fig 2: EMC application circuit with higher requirements

Component	Recommended value
FUSE	3.15A/300V, slow-blow, required
MOV	S14K350
RI	6.8Ω/3W

3. For additional information please refer to application notes on <u>www.mornsun-power.com</u>.

Dimensions and Recommended Layout

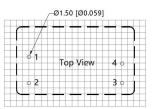
Front View 1.00 [0.039] Front View 51:F 4.55 [0.179] Front View 51:F



Note: Unit: mm[inch] Pin diameter tolerances: ±0.10[±0.004] General tolerances: ±0.50[±0.020]

MORNSUN[®]

THIRD ANGLE PROJECTION \bigoplus



Note: Grid 2.54*2.54mm

P	in-Out
Pin	Function
1	AC(L)
2	AC(N)
3	-Vo
4	+Vo
5	No Pin

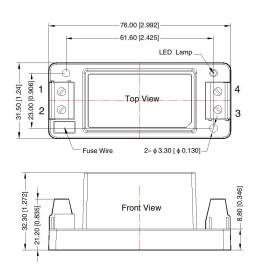
MORNSUN Guangzhou Science & Technology Co., Ltd.



2020.06.29-A/1 Page 4 of 5

MORNSUN Guangzhou Science & Technology Co., Ltd. reserves the copyright and right of final interpretation

A2S Dimensions



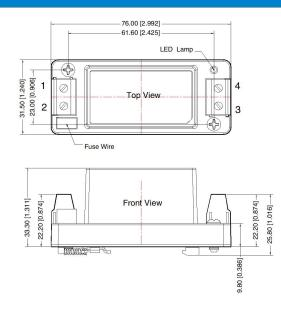
MORNSUN®

THIRD ANGLE PROJECTION

Pin-Out		
Pin	Function	
1	AC(N)	
2	AC(L)	
3	–Vo	
4	+Vo	

Note: Unit: mm[inch] Wire range: 24–12 AWG Tightening torque: Max 0.4 N·m General tolerances: ± 1.00[±0.039]

A4S Dimensions



THIRD ANGLE PROJECTION

Pin-Out				
Pin	Function			
1	AC(N)			
2	AC(L)			
3	–Vo			
4	+Vo			

Note: Unit: mm[inch] Wire range: 24–12 AWG Tightening torque: Max 0.4 N·m Mounting rail: T\$35, rail needs to connect safety ground General tolerances: ±1.00[±0.039]

Note:

- 1. For additional information on Product Packaging please refer to <u>www.mornsun-power.com</u>. Packaging bag number: 58220011(DIP package); 58220022 (A2S/A4S package);
- 2. If the product is not operated within the required load range, the product performance cannot be guaranteed to comply with all parameters in the datasheet;
- 3. Unless otherwise specified, parameters in this datasheet were measured under the conditions of Ta=25°C, humidity<75% with nominal input voltage and rated output load;
- 4. All index testing methods in this datasheet are based on our company corporate standards;
- 5. We can provide product customization service, please contact our technicians directly for specific information;
- 6. Products are related to laws and regulations: see "Features" and "EMC";
- 7. Our products shall be classified according to ISO14001 and related environmental laws and regulations, and shall be handled by qualified units.

Mornsun Guangzhou Science & Technology Co., Ltd.

Address: No. 5, Kehui St. 1, Kehui Development Center, Science Ave., Guangzhou Science City, Huangpu District, Guangzhou, P. R. ChinaTel: 86-20-38601850Fax: 86-20-38601272E-mail:info@mornsun.cnwww.mornsun-power.com

MORNSUN®

MORNSUN Guangzhou Science & Technology Co., Ltd.

2020.06.29-A/1 Page 5 of 5

MORNSUN Guangzhou Science & Technology Co., Ltd. reserves the copyright and right of final interpretation